

# Environmental Risk Outlook 2023: implications for politics, trade and investment

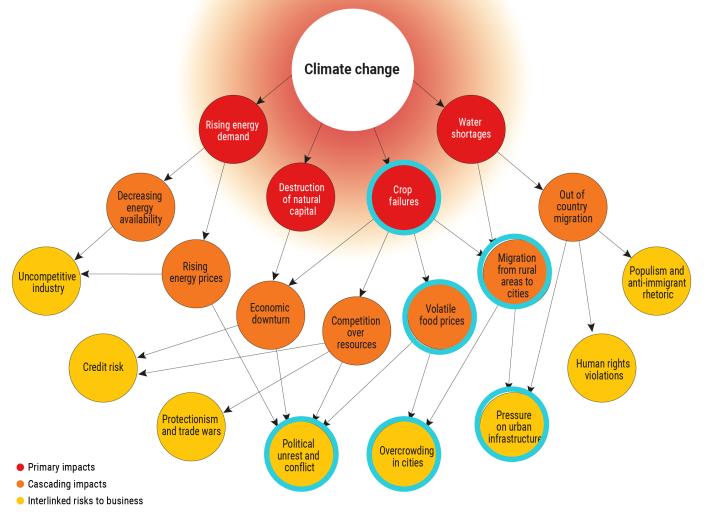
**WEF Annual Review** 

25 January 2023





## **Extreme weather will trigger cascading climate risks** Challenges encompass social, political, and economic dimensions






# Conceptualising the risk 'dam'

The more blocks a country has in place, the stronger the protection it creates for its society

**Climate risks** 

Climate safeguards 'dam'

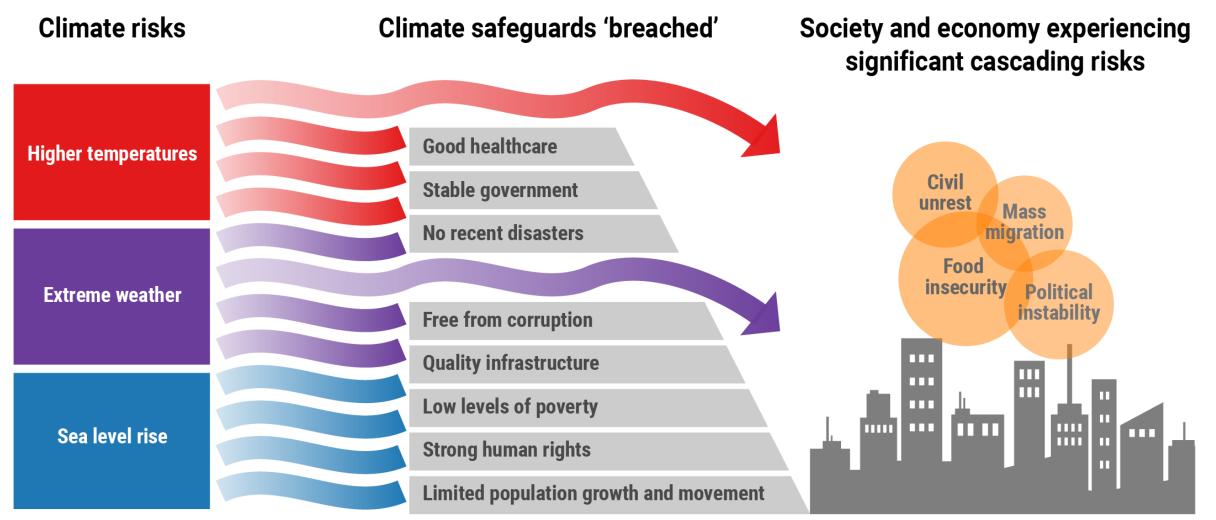
Cascading climate risks minimised





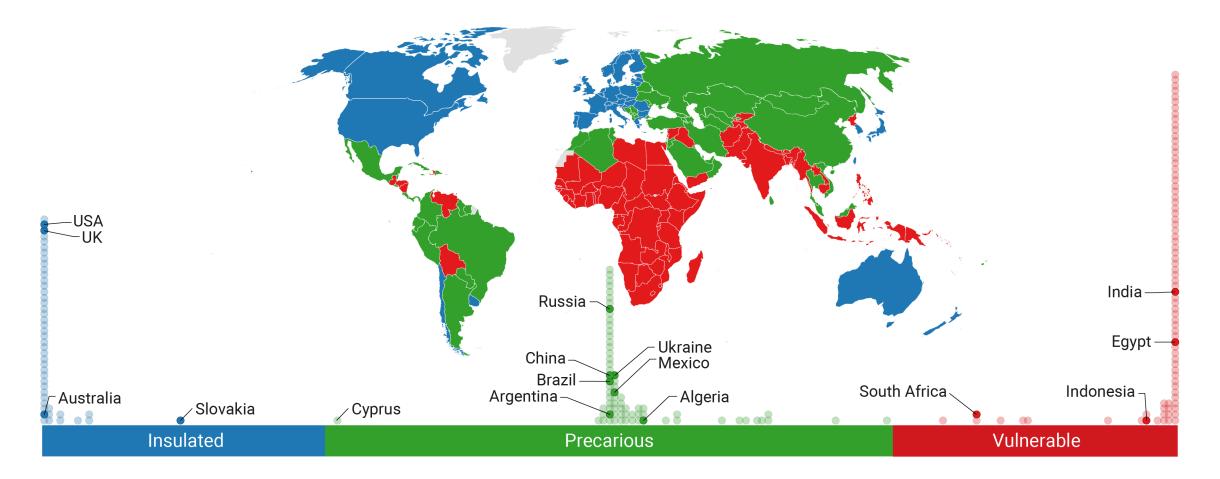
# Conceptualising the risk 'dam'

Countries become more susceptible to cascading risks as safeguards crumble



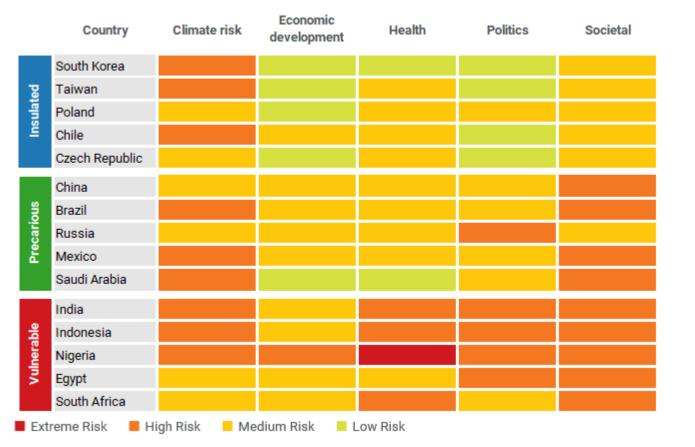


# **Insulated, precarious, and vulnerable nations** Susceptibility to cascading climate risks not wholly a function of income



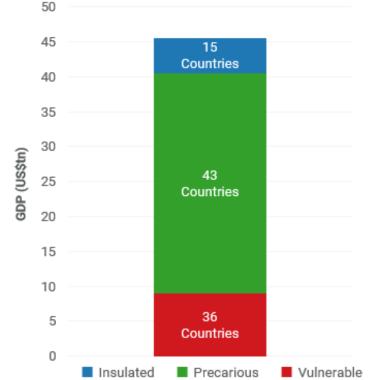


## Financial risk implications of the cascading climate risks Emerging and frontier markets face significant levels of risk




#### Five largest markets by GDP and risk cluster

#### Total emerging/frontier market GDP by risk cluster



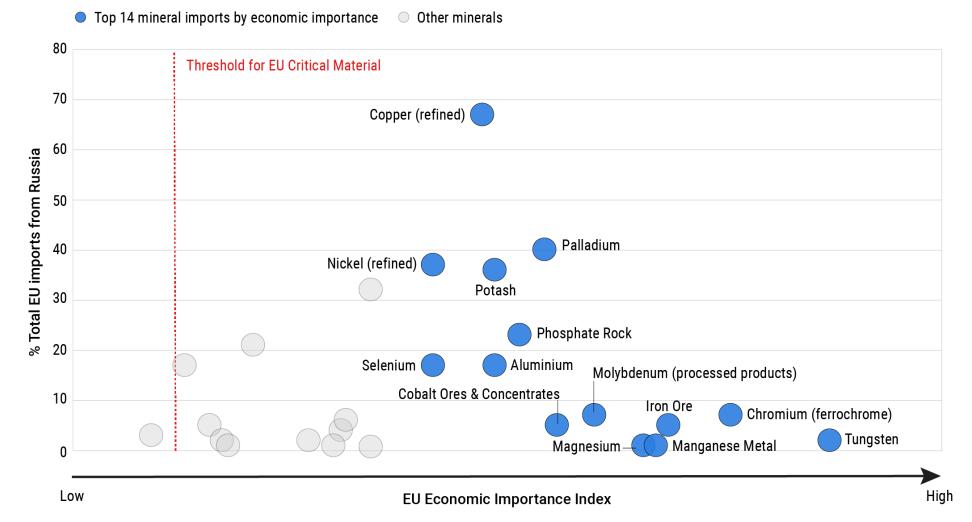


# **Insulated, precarious, and vulnerable nations** Susceptibility to cascading climate risks not wholly a function of income



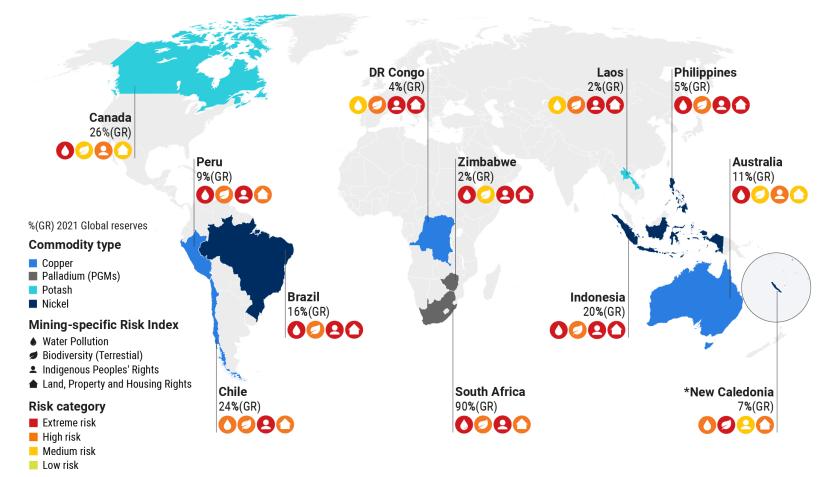


## **Russia / Ukraine war catalyses scramble for key commodities** ESG trade-offs inevitable as new sources of transition materials and fertilisers sought





## Shifts to sources of critical materials expose companies to ESG risks Examples of alternative sourcing locations

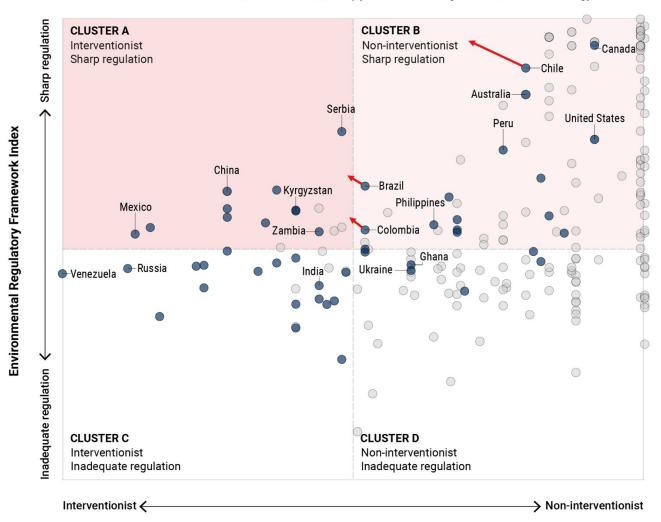


\*New Caledonia scaled at 200%

Potash reserves based on potassium oxide (K20) equivalent



### Environmental concerns emerge as resource nationalism battleground Increasing evidence of political weaponisation of regulations



K = Risk trend = Top jurisdictions for agricultural, mineral or energy resources

# William.Nichols@maplecroft.com

...

### www.maplecroft.com



Verisk Maplecroft is a Verisk business

These materials, including any updates to them, are published by and remain subject to the copyright of the Maplecroft.Net Limited ("Verisk Maplecroft"), and are made available to clients of Verisk Maplecroft under terms agreed between Verisk Maplecroft and those clients. The use of these materials is governed by the terms and conditions of the agreement under which they were provided. The content and conclusions contained are confidential and may not be disclosed to any other person without Verisk Maplecroft's prior written permission. Verisk Maplecroft makes no warranty or representation about the accuracy or completeness of the information and data contained in these materials, which are provided 'as is'. The opinions expressed in these materials are those of Verisk Maplecroft, and nothing contained in them constitutes an offer to buy or to sell securities, or investment advice. Verisk Maplecroft's products do not provide a comprehensive analysis of the financial position or prospects of any company or entity and nothing in any such product should be taken as comment regarding the value of the securities of any entity. Verisk Maplecroft does not warrant or represent that these materials are appropriate or sufficient for your purposes. If, notwithstanding the foregoing, you or any other person relies upon these materials in any way. Verisk Maplecroft does not accept, and hereby disclaims to the extent permitted by law, all liability for any loss and damage suffered arising in connection with such reliance. Please also note that the laws of certain jurisdictions may prohibit or regulate the dissemination of certain types of information contained in these materials, such as maps, and accordingly it is your responsibility to ensure that any dissemination of such information across national boundaries within your organisation is permitted under the laws of the relevant jurisdiction. Copyright © 2022, Maplecroft.Net Limited. All rights reserved.

©Verisk Analytics, Inc. All rights reserved.