

The state and context of the UK and global energy transitions:

Companies and capital

Westminster Energy Forum

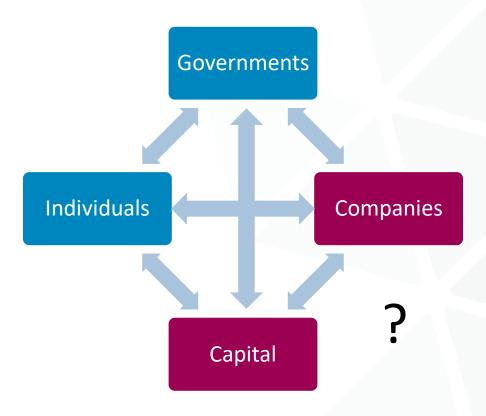
**Oliver Rix** 

25 January 2022



#### **Introduction**

Everyone need to be driving hard in the same direction simultaneously to deliver Net Zero





#### **Corporates**

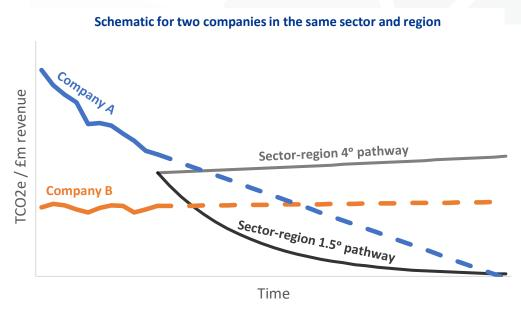
Alignment approach developed by Baringa and a part of the BlackRock Climate Change Scenario Model

#### **Objectives**

- ▲ Differentiate between companies in high-emitting sectors and regions
- ▲ Provide a view based on empirical data
- ▲ Focus on the trajectory, not the current state

#### **Approach**

- ▲ Project a company's emissions based upon extrapolation of historic emissions (trajectory of projected emissions can be used where known)
- ▲ Compare a company's <u>projected</u> emissions with the 4° and 1.5° transition pathways for their sector and region
- ▲ In this example, Company A is 1.5°aligned whereas Company B is 3.2°aligned



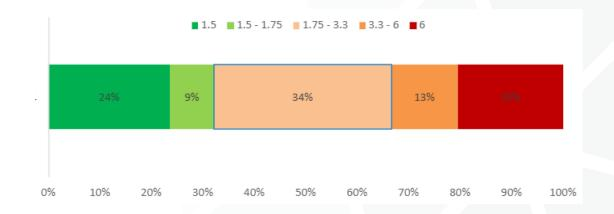


#### **Corporates**

Metrics suggest between a quarter and a third of large firms are aligned with a Net Zero pathway

Temperature Alignment distribution – Year 2030 (based on historic emissions trajectory) – 2437 companies

Baringa/BlackRock



**Net Zero commitments** 

Net Zero Tracker https://zerotracker.net/ **683** / 2000



#### **Capital**

Gathering momentum around commitments and alignment of financial institutions







NET ZERO ASSET MANAGERS INITIATIVE

Risk

**Impact** 



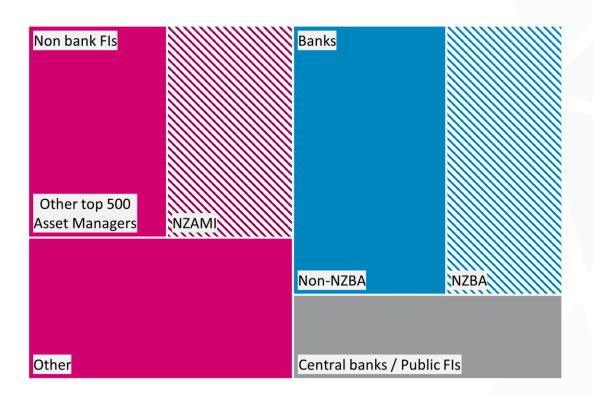
EU Taxonomy Regulation
European Green Bond Standards
Sustainable Finance Disclosure Regulation
Corporate Sustainability Reporting Directive
Mandatory TCFD reporting

.....



## **Capital**

Around 30% of the world's \$404 trillion of financial assets managed or controlled by entities with a Net Zero commitment...



https://www.netzeroassetmanagers.org/

https://www.unepfi.org/net-zero-banking/

https://www.fsb.org/wp-content/uploads/P161220.pdf



# **Capital**

Entities with commitments are mostly early in the journey to full coverage and clear actions

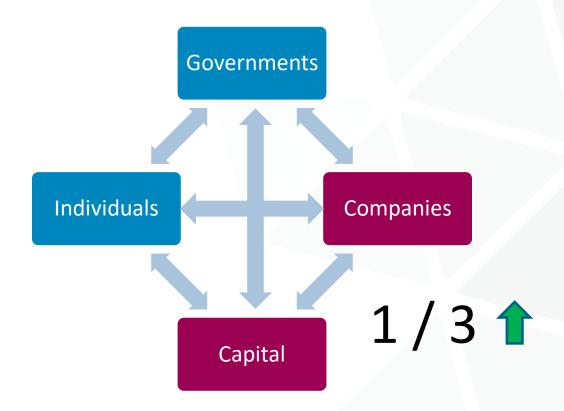
Commitment Measurement Targets Actions Coverage

Scope 1	Scope 1 and 2	Scope 1, 2 and partial scope 3	Scope 1, 2 and 3							
	Level of Progress	Oil and Gas	Mining	Manufacturing	Power and Utilities	Agriculture	Transport	Commercial Real Estate	Residential Real Estate	Other
Barclays	Targets	✓		2022: Cement and metals	✓					
	Targets	✓		- Cement and Steel	✓		- Autos, Aviation and Shipping	✓	✓	
NatWest	Scenario analysis; targets to be defined	✓		- Autos		✓			✓	
	Targets	✓		- Autos	✓					
JP Morgan	Targets	✓		- Autos	✓					
Standard Chartered	Targets	✓	- Excl. thermal coal (absolute reduction)	✓ - Steel	✓					
	Targets	✓			✓					

#### Baringa analysis



## **Conclusion**





# Questions

oliver.rix@baringa.com

This document: (a) is proprietary to Baringa Partners LLP ("Baringa") and should not be re-used for commercial purposes without Baringa's consent; (b) shall not form part of any contract nor constitute acceptance or an offer capable of acceptance; (c) excludes all conditions and warranties whether express or implied by statute, law or otherwise; (d) places no responsibility or liability on Baringa or its group companies for any inaccuracy, incompleteness or error herein; and (e) the reliance upon its' content shall be at user's own risk and responsibility. If any of these terms is invalid or unenforceable, the continuation in full force and effect of the remainder will not be prejudiced. Copyright © Baringa Partners LLP 2022. All rights reserved.